

MONTHLY MEMBERSHIP PROGRESS REPORT

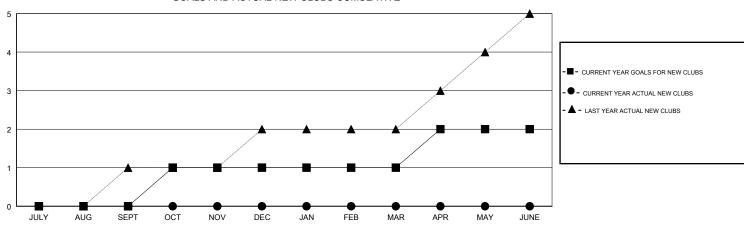
District 1 A

Results as of: 08/31/2017


GMT: STEVE ANTON

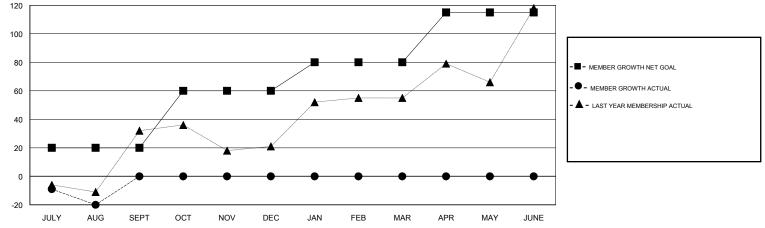
LOCATION ILLINOIS

GMT: STEVE ANTON LOCA				TION ILLINOIS			GMT CA	
	Club	S		Members RESULTS FOR 2017-2018				
	RESULTS FOR	R 2017-2018						
QUARTER	NEW CLUB GOAL	NEW CLUBS	DROPPED CLUBS	QUARTER	MEMBER GROWTH NET GOAL	MEMBER GROWTH ACTUAL	DROPPED MEMBERS ACTUAL (including transfers)	
JULY/AUG/SEPT	0	0	0	JULY/AUG/SEPT	20	41	61	
OCT/NOV/DEC	1	0	0	OCT/NOV/DEC	40	0	0	
JAN/FEB/MAR	0	0	0	JAN/FEB/MAR	20	0	0	
APR/MAY/JUNE	1	0	0	APR/MAY/JUNE	35	0	0	



GOALS AND ACTUAL NEW CLUBS CUMULATIVE





DROPPED CLUBS: 0		12 CLUBS OF 76 ADDED 1 OR MORE NEW MEMBERS	GENDER DISTRIBUTION MALE 1,260 (62.84%) FEMALE 745 (37.16%)	
DROPPED MEMBERS			Women Percentage Fiscal Year Goal: 2%	
DECEASED	0	CLICK HERE FOR CUMULATIVE	TOTAL FAMILY UNIT MEMBERS	481
CLUB CANCELLED	0	MEMBERSHIP DATA	FAMILY MEMBERS PAYING HALF DUES	
OTHER	61			
TOTAL	61			